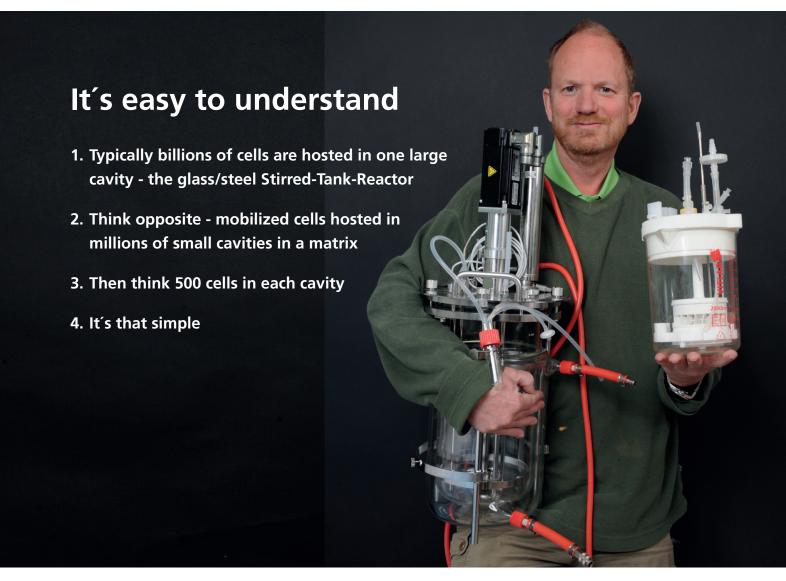
# Functionality of CellTank Single-Use-Bioreactor

How does the CellTank cultivate suspension cell lines in perfusion?







Perfusion is a method for continuous cultivation, where cells are harboured inside a 3D matrix / scaffolding and a steady flow of nutrients are fed to the cells, giving a continues harvest for an extended period.

#### The CerCore perfusion platfrom is engineered:

- to increase volumetric productivity by 10-50 times
- to allow perfusion cultivation for months
- to use conventional Process-Control-Systems (PCS)
- to eliminate gradients
- to retain cells in the matrix and hereby avoid external arranged cell retention membranes
- to accept a variety of scaffoldings / porous matrix materials hosted inside each envelope supporting adherent as well as suspension cell lines
- to integrate classical signal SUS pH sensors, DO / non-invasive well and future bio mass sensors
- to be precision E-beam sterilized and ready to use right out of the bag
- to operate with a variety of turntables or servo motors
- to avoid contact between aeration bubbles and cells
- to offer selectable cell bleeding depending on model

### **CerCore perfusion platform scalable 1:1000**

### Four different SUB sizes take advantage of the CerCore platform:

- CellCompact 15 ml (33 series 1 discs)
- CellTank 150 ml (34 and 35 series 2 discs)
- CellReactor 1,500 ml (36 series 4 discs)
- CellDream 15.000 ml (38 series 8 discs)

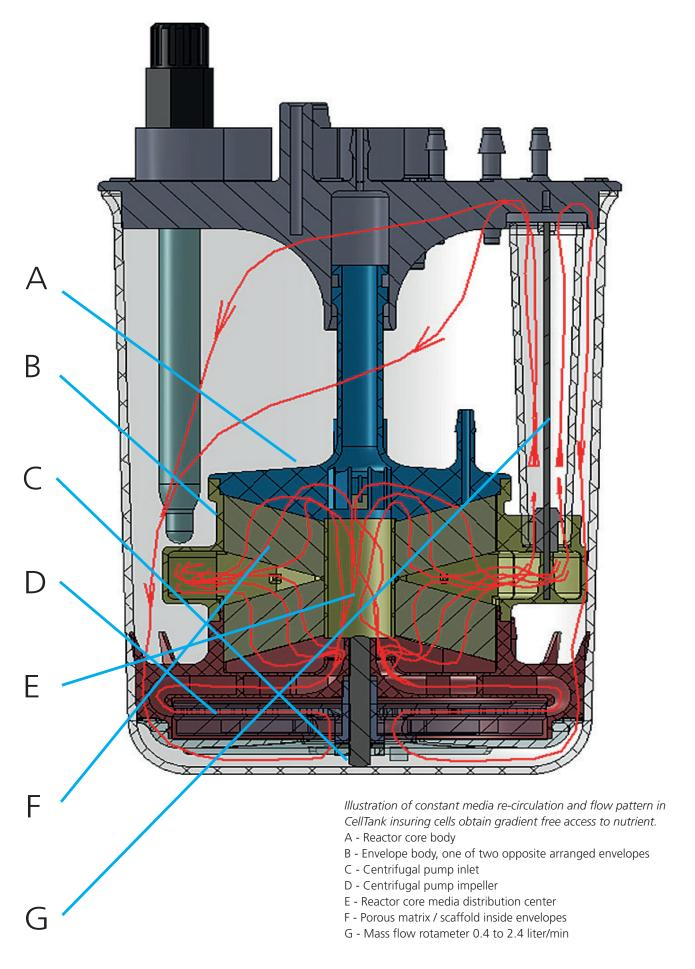
#### Photo of CellTank (34 series) shows:

- non-invasive well with inserted Hamilton DO sensor
- non-invasive well for temperature, (empty)
- single-use Hamilton pH sensor installed (blue tip)
- bio mass sensor installed (future white SUS shown)
- single-use mass flow rotameter (G) installed

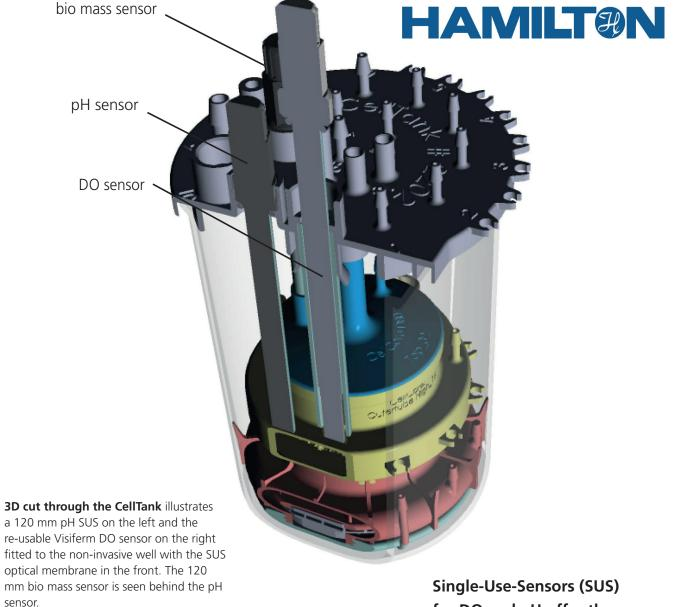
#### How does CellTank work?

- The CerCore platform is a reactor core A designed as a cylinder with stacked two sligthly angled and circular envelopes B. The envelopes are arranged parallel with radial / axial inlet / outlet. As the envelope diameter and pair number are variable the incredible scalability is created. The volume span is from a 15 ml to >15,000 ml.
- 2. The shown CellTank 34 series use non-woven polyester fiber scaffolding / porous matrix F materials to create the millions of caveties to harbour both suspension and adherent cells. Other scaffolding matrials may be introduced into the envelopes for specific needs.
- 3. Internal re-circulation of media inside the SUB insures constant, gradient free access to nutrient and gasses for constant expression of product.
- 4. Media pump inlet C is at the very bottom. The media passes the impeller D driven by external magnetic forces (not shown) and exits the pump into the reactor core centre E into the triangular volumes and flows further perpendicularly through each of the envelopes / matrix discs F. Having passed the matrix, media is collected in the hollow circumference collection volume in direct correspondence with the built-in media mass flow instrument G capable of 0.4 2.4 liter/min.
- The centrifugal pump D flows 0-3 liter/min at 250-600 rpm depending on cell density ranging up to max practical 1.5x10E+08/ml matrix. Up to 25 Watt of power is required to overcome the 0-50 mBar pressure difference accros the cell packed matrix.
- 6. Each of the two envelopes B has 50 cm² inlet surface area and close to 80 ml volume. This is also how CerCore creates the 4 24 cm/min flux / media velocity accros the 18 mm thick envelopes B in order to avoid gradients.

# A simplified CellTank cut open through the center



### **Integrated Single-Use-Sensors**





More information at www.hamilton.ch

More information at www.prolifecell.com

# Single-Use-Sensors (SUS) for DO and pH offer the following advantages:

- Integrated SUS eliminates contamination risk
- Saves hours of prep time and labor, as no autoclaving or cleaning is needed
- Enables SUS integrated SUB setup right on the bench – no biosafety cabinet / hood needed for operation
- Optical sensing principle integrated in noninvasive well for the re-usable VisiFerm DO classical sensor
- Extends DO sensor life, as it is never autoclaved
- Classical pH sensor for extended lifetime needed for months of perfusion cultivation
- Classical pH and DO sensor signal fits any PCS